EDPS | 21 V:102020



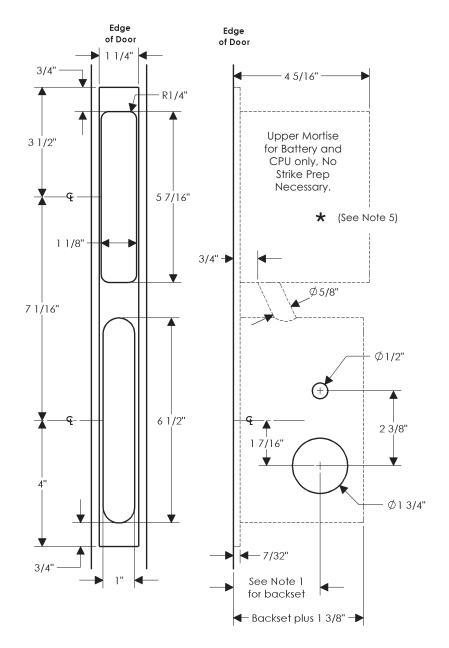
EDGE COLLECTION - DOOR PREPARATORY SPECIFICATIONS

Bluetooth Entry Mortise Lock Grip to Lever - Interior

Not Applicable to Element Collection

Notes:

- 1. This bore specification is applicable for 2 1/2" or 2 3/4" backset mortise locks.
- 2. Standard location of mortise lock is determined by placing the lever or knob 36" above finish floor. However, this may be adjusted for special applications.
- 3. 1 3/4" minimum door thickness.
- 4. This bore specification will not work with E10101.
- 5. It may be necessary to trim the top escutcheon mounting screws for 2 1/4" and less door thickness that fall within the edge bore, to avoid interference with internal components.



EDPS | 22 V:102020



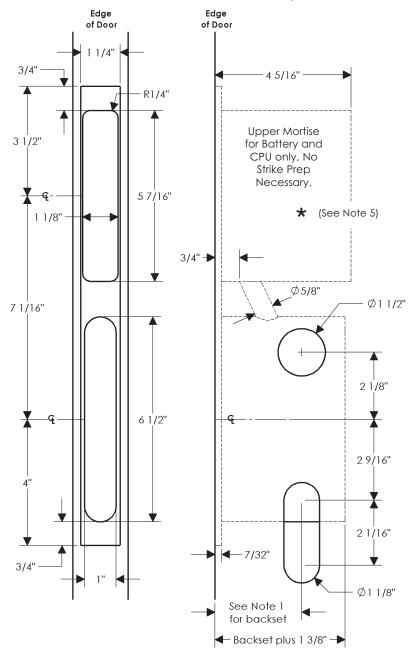
EDGE COLLECTION - DOOR PREPARATORY SPECIFICATIONS

Bluetooth Entry Mortise Lock Grip to Lever - Exterior

Not Applicable to Element Collection

Notes:

- 1. This bore specification is applicable for 2 1/2" or 2 3/4" backset mortise locks.
- 2. Standard location of mortise lock is determined by placing the lever or knob 36" above finish floor. However, this may be adjusted for special applications.
- 3. 1 3/4" minimum door thickness.
- 4. This bore specification will not work with E10101.
- 5. It may be necessary to trim the top escutcheon mounting screws for 2 1/4" and less door thickness that fall within the edge bore, to avoid interference with internal components.



EDPS | 29 V:042020

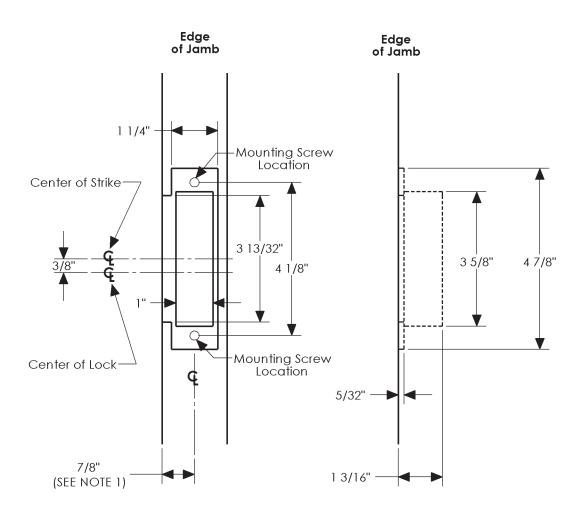


EDGE COLLECTION - DOOR PREPARATORY SPECIFICATIONS

Strike - Mortise Lock

Notes:

- 1. This dimension is 1/2 of door thickness, eg., 1 3/4" divided by 2 = 7/8". This dimension will have to be adjusted for different door thicknesses and unusual jamb or door conditions.
- 2. 1 3/4" minimum door thickness.





Scan For Video Instructions